POWER CENTER

Power Center designed for high density user areas, the back-to-back configuration is ideal for applications that require additional capacity with a minimal foot print.


















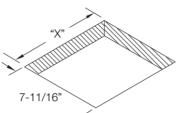


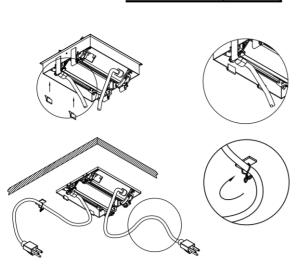


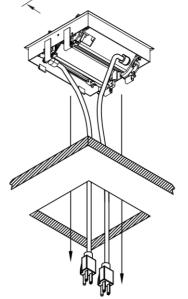
Ports Per Side (Back to Back)



Windows Per Side (Back to Back)	"X" Dim.
2 Windows	5"
3 Windows	6-1/2"
4 Windows	8"
5 Windows	9-1/2"
6 Windows	11"
7 Windows	12-1/2"
8 Windows	14"







Cord Option



